

Base-plate for HTI Headend

The BACK-500 base-plate allows to fix mechanically the HTI product range modules, to distribute the supply lines and to communicate the different modules that are inserted in the headend.



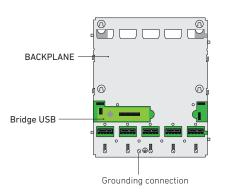






Main feature

- The base-plate is formed by two parts:
- 1. Backplane
- 2. USB bridge
- The backplane is in charge of fixing the modules, distributing the power supply and carrying the communication lines towards the USB bridge.
- The **USB** bridge in in charge of connection all the modules that are inserted in the base-plate with the master module.
- Interconnected base-plate, does not need alimentation bridges between modules.
- The base-plate can be fixed to the wall or in a rack frame by means **SR-HTI** of fixing accessories (joining 2 base-plates.

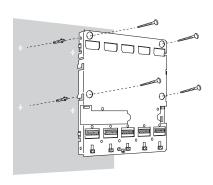


MODEL	BACK-500
REF.	3866
Number of solts	5
Connectors type	PCle
Dimensions	210 x 257 x 24 mm
Packaged weight	1 kg

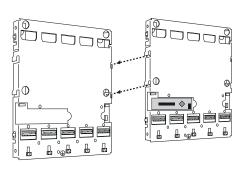
MODEL	UAH-001
REF.	3870

Bridge for electrical connection between two bases BACK-500


Wall fixing of the base-plate



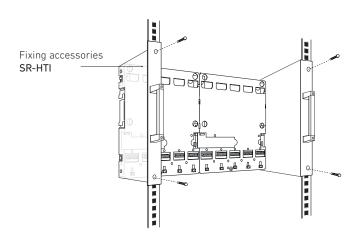
Horizontal joining of two BACK-500 base-plates



Electrical connection of two bases by means of a bridge UAH-001



Rack 19" fixing for two base-plates (BACK-500) headend installation



Fitting modules in the base-plate

